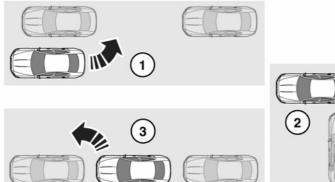
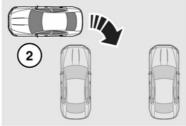
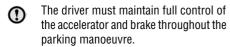
## PARK ASSIST





E161404

Park assist is an aid to manoeuvring the vehicle in and out of parking spaces and parking bays. Park assist will take control of the vehicle's steering system to manoeuvre the vehicle.



**Note:** A Park assist manoeuvre can be cancelled by holding/turning the steering wheel, or by pressing the Park assist button.

Park assist comprises of 3 different features:

- Parallel parking: For reversing into a parking space that is parallel to the vehicle.
- 2. Perpendicular parking: For reversing into a parking space that is at 90° to the vehicle.
- **3. Parking exit**: For exiting from a parallel parking space.

All Park assist instructions are displayed in the Message centre.



Park assist sensors may not detect moving objects, such as children and animals, until they are dangerously close. Always use extreme caution when manoeuvring and always use your mirrors.



Park assist is a driving aid only. It remains the driver's responsibility to drive with due care and attention during parking manoeuvres.

- Park assist sensors may not detect some obstructions, e.g., narrow posts, small objects close to the ground, mesh fences and, in some circumstances, bicycles or motor cycles parked alongside the kerb.
- All sensors must be kept clean and free from debris or obstructions, e.g., leaves, mud, snow, ice, frost, or insects. Failure to keep the sensors clean may result in sensor miscalculation or false indications.